
# PRESCHOOL WORKDOOK

CREATED BY: kaitlyn renfro THE stay-at-Lone TEACHER





## THΔNK YOU! <<<>>>>>

thank you so much for purchasing this product! if you have any questions, feel free to email me at

### CANTSTOPTEACHING@GMAIL.COM

### YOU MAY

- Use this item for personal/student use in a single classroom.
- Purchase licenses at a discount for others to use this resource.
- Enjoy this product for years to up with FREE updates!

### YOU MAY NOT

- Give this item to your friends or colleagues.
- Copy this item for use by others.
- Post this item on a website for download. This includes personal, district, etc.

Copying *any* part of this product and *placing it on the internet in any form* is strictly forbidden and is a violation of the Digital Millennium Copyright Act (DMCA).

# LET'S CONNECT! APP PLO9 PIN 19



### LOOKING FOR MORE RESOURCES?

















### CLIPART CREDITS

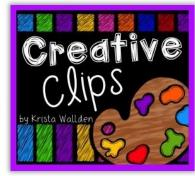
click the buttons to view their



incredible work!







NAME: \_\_\_\_\_

### (OLORS

**INSTRUCTIONS:** Color the cupcake tops the correct colors.















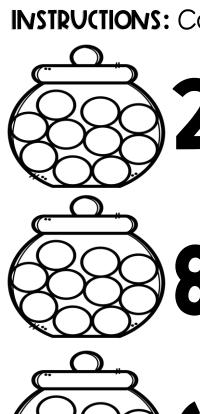




NAME: \_\_


### **COUNTING 1-10**


**INSTRUCTIONS:** Color the correct amount of candies.

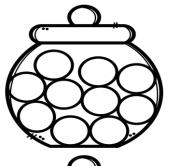







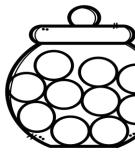
















NAME: **COUNTING 11-20 INSTRUCTIONS:** Draw the correct number of cookies (dots). OTHE Stay-at-Lone TEACHER

NAME:					
WRITING NUMBERS 1-10 INSTRUCTIONS: Count the candies and trace the numbers.					
(G)					
(a) (b) (c) (c) (c) (c) (c) (c) (c) (c) (c) (c	©THE Stay-at-Lone TEACHER				

NAME:	
NUMBERS 11-20	
INSTRUCTIONS: Trace the numbers of	n the cotton candy.
	#
	<b> </b>
# 20	<b>~</b> /
	7
V	©THE Stay-at-Long TEACHER

### NAME: **NUMBER ORDER 1-10 INSTRUCTIONS:** Cut and glue the numbers in the correct order.

OTHE stay-at-Love TEACHER

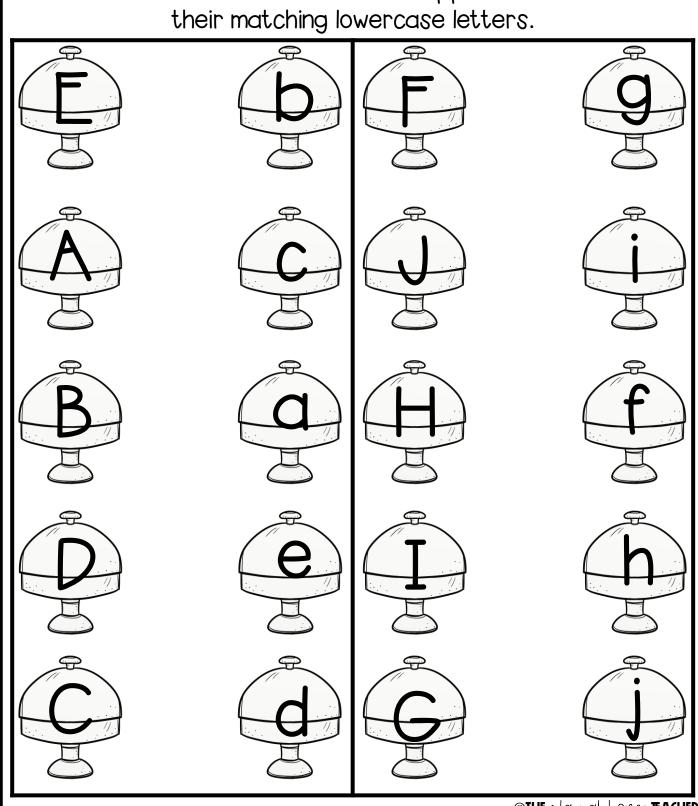


NAME:						
2D SHAPES INSTRUCTIONS: Cut and glue the candy shapes with the correct candy jars.						
					© <b>TUE</b> 9fav	1-01-Lone <b>TEACHER</b>

NAME:	

### UPPER AND LOWERCASE LETTERS

**INSTRUCTIONS:** Draw lines from the uppercase letters to their matching lowercase letters.




NAME:			
<b>BEGINNING SOUNDS</b> INSTRUCTIONS: Write the correct beginning letter.			
	©THE Stay-at-Lovie TEACHER		

NAME:
-------

### (V( WORDS

**INSTRUCTIONS:** Blend the sounds on the candy bags. Then, color the matching picture.



ABC ORDER  INSTRUCTIONS: Fill in the missing letters on the cookies.  Trace the rest of the letters.
Trace the rest of the letters.
©THE STORY-OIT-LONG TEACH

NAME:				
<b>RHYMING</b> INSTRUCTIONS: Trace the word that rhymes with the picture.				
		mdd		
Pal				
	Sdd	jan		

OTHE stay-at-Long TEACHER

NAME: \_\_\_\_\_

### HANDWRITING

**INSTRUCTIONS:** Trace the words.



is comean